

# Research on Promoting School Safety by Addressing School Mental Health

-- NIJ FY15 Comprehensive School Safety Initiative -- Advancing School Mental Health, November 8, 2019

Anna Yaros, Jim Trudeau, Antonio Morgan-Lopez, Jason Williams, Bruce Yelton, Lissette Saavedra

## School Safety and School-Based Mental Health Project







- Funded by the National Institute of Justice
  - Comprehensive School Safety Initiative 2015
  - Developing Knowledge About What Works to Make Schools Safe
- Conducted by RTI International
- In partnership with Charlotte-Mecklenburg Schools (CMS)
   Student Services Department

This project was supported by Award No. 2015-CK-BX-0010, awarded by the National Institute of Justice, Office of Justice Programs, U.S. Department of Justice. The opinions, findings, and conclusions or recommendations expressed in this publication/program/exhibition are those of the authors and do not necessarily reflect those of the Department of Justice.

### Violence victimization and perpetration in schools

- Exposure to violence in schools can have significant concurrent and long-lasting impact on victims
  - Continuing victimization is associated with higher rates of internalizing and externalizing behaviors (Sullivan, Farrell, & Kliewer, 2006)
  - Can lead to depression and anxiety disorders (Greene, 2005)
  - Relates to lower academic achievement (Nakamoto & Schwartz, 2010)
  - Associated with skipping school/truancy (Gastic, 2008)
- A large proportion of disciplinary infractions and school safety problems are perpetrated by a small minority of students within schools (Hoagwood, Jensen, Acri, Olin, et al., 2011)

#### Universal programs



Socio-emotional learning (SEL) approaches dominate the literature



Bullying literature has developed separately as it represents a specific type of peer aggression (Bradshaw, 2015; Hymel & Swearer, 2015)



Efficacy of both SEL and bullying interventions decreases past elementary school (Wilson & Lipsey, 2007; Yeager et al., 2015)

#### SBMH interventions

- Addressing the needs of the small group of students perpetrating the most infractions can improve the climate of the school for the entire student body (Ballard, Sander, & Klimes-Dougan, 2014)
- Interventions are typically delivered by teachers
  - Teacher-delivered interventions have little-to-modest impact on externalizing behaviors (Franklin et al., 2017)
- Proportion of students in need of services outpaces available withinschool resources

### **Current Study**

- PREVIOUS Studies have focused on the impact of universal programs on school outcomes,
- Or the effect of selective or targeted interventions on specific individuals at risk for violence perpetration and/or victimization

Targeted Interventions

Intensive Interventions

Universal Supports & Prevention

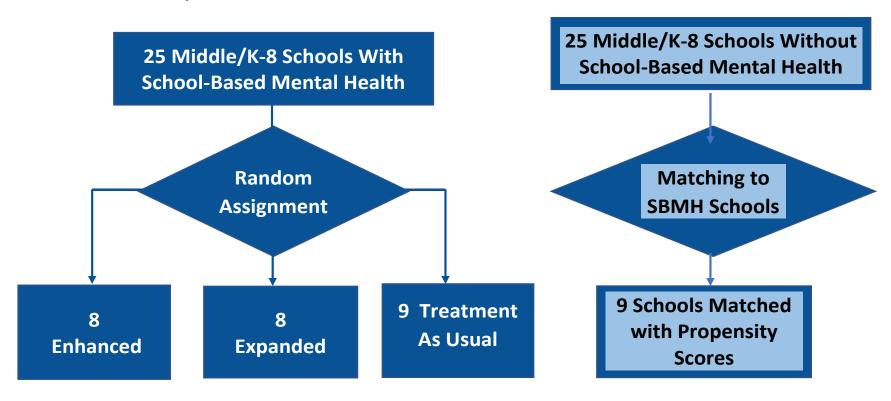
- The CURRENT STUDY
  examines the impact of targeting
  selected youth and the
  subsequent impact on the entire
  school population
  - Preventive intervention may include more intensive supports and programs for those identified as a bully or a victim

## **Study Design and Research Questions**



### Research Design: Two Components

- <u>Experimental</u>: For the 25 middle schools (grades 6–8) and K–8 schools that had SBMH programs, we randomly assigned schools to condition (stratified on school violence & disciplinary infractions)
- Non-experimental: Used propensity score matching to select 9 non-SBMH comparison schools that were most similar to SBMH schools



## Summary of Treatment Conditions—with some movement...

 To prevent denial of SBMH services to students in need, CMS started SBMH in 2 comparison schools - after we had randomized schools


Condition at Randomization	Comparison (n = 7)	Formerly Comparison Now TAU (n = 2)	Treatment As Usual (n = 9)	Expanded Treatment (n = 8)	Enhanced Treatment (n = 8)
School Counseling, School Psychology, & Social Work	X	X	X	X	X
CMS standard SBMH program (therapists)		X	X	X	X
Added <i>pro bono</i> time for SBMH therapists		X	X	X	X
Student Services Facilitator				X	X
Added School Psychologists & Increased Coverage				X	X
Training in Evidence-Based Treatments (SPARCS, DBT)					X

#### Evidence-Based Treatments Added in Enhanced Condition

Tier 3 Tertiary Prevention (Intensive)

Tier 2 Secondary Prevention (Targeted)

Tier 1 Primary Prevention (Universal)



# **Dialectical Behavior Therapy (DBT**; Linehan, 2014)

- Suicide/self-injury
- Aggression and anger
- Emotion regulation problems



#### Structured Psychotherapy for Adolescents Responding to Chronic Stress (SPARCS)

- Trauma response
- Aggression, anger, disruptive behavior

### Research Questions Addressed Today

- Do non-SBMH schools and schools in each experimental arm (TAU, Expanded, Enhanced) differ on changes in outcomes (student self-reported aggression and victimization)?
- 2. Do schools in one experimental arm (TAU, Expanded, Enhanced) differ from schools in another arm on changes in outcomes?
- 3. What are the barriers and supports to implementing various levels of School-Based Mental Health with high fidelity and dosage?

## **Data Collection Timeline**

Instrument	Respondents per school	Mode	2016–17 school year		2017–18 school year		2018–19 school year	
	(34 schools)		Fall [ <b>T1</b> ]	Spring [ <b>T2</b> ]	Fall	Spring [ <b>T3</b> ]	Fall	Spring [ <b>T4</b> ]
Student survey	~120 students from randomly selected classes in 6 <sup>th</sup> –8th grades		<b>✓</b>	<b>✓</b>		✓		✓
Staff survey	40 randomly selected instructional staff and 20 non- instructional staff	Web-based survey lasting ~20 minutes	✓	✓		✓		✓
Qualitative Interview Data	1-2 Providers per school	Individual phone interview				✓		✓

## **Student Survey Results**



#### Participants and Measures

#### 32 schools

- Removed 2 schools that changed conditions
- Student N = 4025 at baseline (Fall 2016); N = 3588 at 1<sup>st</sup> follow-up (Spring 2017); N = 2600 at 2<sup>nd</sup> follow-up (Spring 2018); N = 2471 at 3<sup>rd</sup> follow-up

#### Covariates (in propensity score modeling)

- Enrollment
- Economic disadvantage (e.g., free/reduced lunch)
- Suspensions
- Crime rates
- Baseline levels of the outcome (i.e., aggressive behavior, victimization, PO)

#### Outcomes

Aggressive behavior, victimization

#### Outcome Items

#### Aggressive Behavior

(Orpinas & Frankowski, 2001)

I teased students to make them angry.

I pushed or shoved other students.

I got into a physical fight because I was angry.

I slapped or kicked someone.

I threatened to hurt or to hit someone.

Victimization (Orpinas, 1993)

A student beat me up.

A student pushed or shoved me.

A student slapped or kicked me.

A student threatened to hurt or to hit me.

Response options: 0 times, 1 time, 2 times, 3 times, 4 times, 5 times, 6+ times

## Design and Analysis Challenges

- Pre-evaluation differences in school-level factors (e.g., suspension rates, crime rates) between SBMH and non-SBMH schools
  - Same factors are also related to student outcomes
  - Make it difficult without statistical adjustments to isolate the impacts of SBMH and pre-existing differences for student outcomes
- Random assignment and implementation measures are at the school-level but outcomes measured at the studentlevel – but not linked over time at the student-level
- Typically, school safety & climate worsen from Fall to Spring; T1 -T2 changes should be interpreted accordingly

## Internal Consistency and Confirmatory Factor Analysis Fit

Outcome	Cronbach's α	RMSEA (≤ .05 is ideal)
Aggressive	0.84	0.066 (0.061, 0.070)
behavior		
Victimization	0.78	0.044 (0.038, 0.049)

# Propensity score weighting successfully adjusted for differences between SBMH & Non-SBMH schools

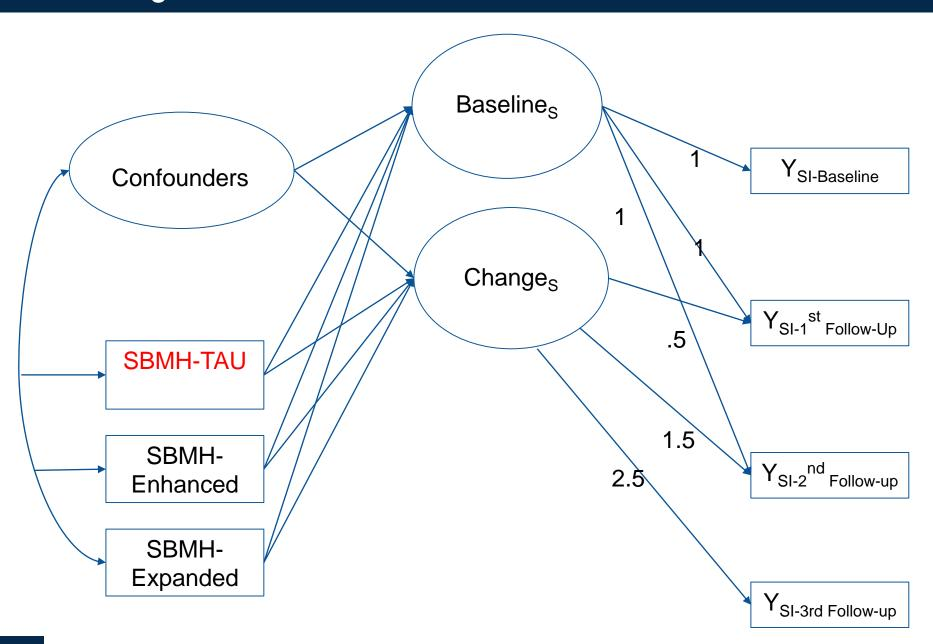
- Students within Non-SBMH schools that more closely resembled SBMH schools received greater weight
- Cohen's d Effect Sizes ("Balanced" ≤ |.10|)
  - Before propensity score weighting, schools were dissimilar
  - After propensity score weighting, schools were balanced (similar)

Weighting Condition	SBMH TAU v. Non-	SBMH Expanded v.	SBMH Enhanced v.			
	SBMH	Non-SBMH	Non-SBMH			
Unweighted						
T1 aggression	0.29	0.38	0.33			
T1 victimization	0.21	0.24	0.15			
Propensity Score Weighted						
T1 aggression	-0.03	0.02	-0.01			
T1 victimization	0.07	0.1	0.01			

#### **Outcome Model**

- Mixed-effects regression models
  - Fixed effects: school-level treatment condition
  - Random intercepts/slopes at the school level
  - Cannot include RI/S at the individual level because students are not tracked over time
- Comparisons between each pair of conditions
  - SBMH-TAU & Non-SBMH
  - SBMH-Expanded & Non-SBMH
  - SBMH-Enhanced & Non-SBMH
  - SBMH-TAU & SBMH-Expanded
  - SBMH-TAU & SBMH-Enhanced
  - SBMH-Expanded & SBMH-Enhanced

# Path Diagram for SBMH Evaluation



## Propensity-Weighted Models With Non-SBMH Schools

## Aggressive behavior

- Compared to non-SBMH schools
  - SBMH-Expanded schools saw reductions in aggressive behavior (b = -0.12(0.05), p = 0.018, Cohen's d = -0.29)

#### Victimization

- Compared to non-SBMH schools
  - SBMH-Expanded schools saw reductions in victimization (b = -0.05(0.03), p = 0.08, Cohen's d = -0.16)

#### Comparisons Between SBMH Randomized Arms

## Aggressive behavior

- Compared to SBMH-TAU schools
  - SBMH-Expanded schools saw reductions in victimization (b = -0.07(0.03), p = 0.02, Cohen's d = -0.17)

#### Victimization

- Compared to SBMH-TAU schools
  - SBMH-Expanded schools saw reductions in victimization (b = -0.06(0.03), p = 0.03, Cohen's d = -0.18)

## **Key Take-Aways**

# Why does Expanded show improved results, but not Enhanced

- Enhanced Treatment could result in higher burden of providers to complete DBT and SPARCS training with minimal return
- Variations could be by clinician-driven.
- Continue to explore this question through
  - Implementation variables
  - Administrative data

### Staff Survey Results – To Be Continued

- Expanded School Mental Health Collaboration Index (Mellin, Taylor, & Weist, 2013)
- Inventory of School Climate (Brand et al., 2008)
- Perceptions of Feeling Safe
  - Before, during and after school
  - In the classroom, school building, and school grounds

- Continued analyses and model adjustment
- No current significant findings

#### **Provider Interview**

#### **Provider Interviews**



Conducted by phone by BYC Consulting



Designed to describe barriers and supports to implementation of the program



Asked about perceived impact on students

# Interview Respondents

	Student Services Role					
Round	Counselor	Psychologist	Social Worker	Therapist	Total	
Round 1	6	3	3	1	13	
Round 2	2	1	2	2	7	
Total	8	4	5	3	20	

	Treatment Condition					
Round	Comparison	TAU	Expanded	Enhanced	Total	
Round 1	3	4	0	6	13	
Round 2	0	1	2	4	7	
Total	3	5	2	10	20	

# **Interview Themes**

	Treatment				Total
		Enhanced	Expanded	TAU	
SBMH Implementation Effect on Student Services	Count	28	15	9	52
	% within Construct Code	53.8%	28.8%	17.3%	100.0%
SBMH Impact on School Safety	Count	30	2	5	37
	% within Construct Code	81.1%	5.4%	13.5%	100.0%
How SBMH can be Improved	Count	5	3	4	12
	% within Construct Code	41.7%	25.0%	33.3%	100.0%
Level of Need for SBMH	Count	34	12	8	54
	% within Construct Code	63.0%	22.2%	14.8%	100.0%
Barriers to SBMH	Count	34	3	26	63
	% within Construct Code	54.0%	4.8%	41.3%	100.0%
Fidelity of Implementation of SBMH	Count	36	1	3	40
	% within Construct Code	90.0%	2.5%	7.5%	100.0%

#### Interviews – Barriers – Supply and Demand

"It's actually more about that our time to do it—and it has been very, very helpful—we have the Student Services Facilitator, and she's been wonderful. She's helping us a whole lot with 504's, however, there's the two of us, and we have an intern, and so for a thousand kids, we're each supporting 500, .... that's why I come back to I think SPARCS is awesome and I think it's making an impact, however, when we look at it as the whole school, it's almost like it would have been better to learn a guidance curriculum that would have impacted a larger group."

"So when you drill down into that, and you're tapping just a little bit of the student body, and you realize it's not a handful of kids that are struggling with traumatic issues, it's almost the whole school, whether the trauma of living financially on the edge, moving a lot, high percentage of incarcerated parents, on and on and one. You know, that's not the way schools are supposed to be where everybody is in need of social work services"

#### Interviews - Supports



"I will say I do feel really supported by the [district] department in terms of like they equip us with snacks and supplies. That's really nice, because sometimes that is a barrier, and so that has been provided for us, which oftentimes we either have to come out-of-pocket or request funds from the PTA. That has been very, very helpful."



"I think for SPARCS what's worked well is the group session with the kids. I think the students, based on what the counselors say, really seem to like it, and the counselors feel like that the kids want to come to sessions, that they enjoy it, that they are able to learn some skills that they would not have gotten anywhere else."

### **Initial Implications**

School-based mental health programs are effective in:

- Reducing aggressive behavior and victimization
- Observing lower levels of disruptiveness

Barriers to Schoolbased mental health implementation

- Expansive student need
- Limited provider time

Supports to Schoolbased mental health implementation

Leadership buy-in and support

## Results are Preliminary

We are conducting similar analyses on other types of data – treated student mental health data, administrative data

We are also considering different approaches to modeling the relationships between implementation (dosage) & outcomes

- With 2018-2019 dosage data, we will have 4 rounds of outcomes and 3 rounds of implementation data, making additional approaches possible (e.g. lagged effects of services on outcomes)
- We are exploring whether and how to examine the relationship between aggregated (rather than individual) services and outcomes

#### More Information

#### **Anna Yaros**

Research Clinical Psychologist Program Manager <a href="mailto:ayaros@rti.org">ayaros@rti.org</a>

#### **Antonio Morgan-Lopez**

RTI Fellow amorganlopez@rti.org

#### **Bruce Yelton**

Education Researcher <a href="mailto:praxisresearchinc@gmail.com">praxisresearchinc@gmail.com</a>

#### Jim Trudeau

Senior Director, Public Health <a href="mailto:trudeau@rti.org">trudeau@rti.org</a>

#### **Jason Williams**

Research Psychologist jawilliams@rti.org

#### **Lissette Saavedra**

Research Developmental Psychologist <u>Isaavedra@rti.org</u>