### **ED School Climate Surveys**



#### School Climate: What is it?



- Reflects how members of the school community experience a school
- Includes factors that serve as conditions for learning
- Fosters social, physical, and emotional safety
- Provides support that enables students and staff to realize high behavioral and academic standards
- Encourages and maintains respectful, trusting, and caring relationships throughout the school community.



### **Safe Support Schools/EDSCLS Model**



<u>Domain:</u> Engagement

Topics:

Cultural and linguistic competence

Relationships

School participation

Domain: Safety

Topics:

Emotional safety

Physical safety

Bullying/ cyberbullying

Substance abuse

Emergency readiness/ management <u>Domain:</u> Environment

Topics:

Physical environment

Instructional environment

Physical health

Mental health

Discipline



#### Two New Resources



- ED's new school climate resources include :
  - Online school climate survey portal—the ED School Climate Surveys (EDSCLS) that includes survey download and data reporting features
  - Web-based **School Climate Improvement Resource Package** to enable school climate survey use, data analysis, stakeholder engagement, and implementation of local school climate improvement processes
  - **ED Press Release**: <a href="http://www.ed.gov/news/press-releases/department-education-releases-resources-improving-school-climate">http://www.ed.gov/news/press-releases/department-education-releases-resources-improving-school-climate</a>

### **Background**



- In early 2013, ED announced that a high priority would be placed on efforts to help the nation's schools "create safer and more nurturing school climates."
- ED's Office of Safe and Healthy Students provided funds to NCES to develop a school climate measurement platform available to schools, school districts and states which will provide valid and reliable measures of school climate.

### **EDSCLS** Respondents



- Middle grade (5-8) students
- High school students
- Parents / Guardians
- Teachers
- Non-instructional staff (including principals)

### **Administering EDSCLS**



- Can be administered at school, district, or state level.
- Allows for the local storage of data, accessible only to authorized users.
- Multiple surveys (i.e., students, instructional staff, non-instructional staff, and parents/guardians) can be open at the same time
- During data collection, administrators can see how many respondents have finished the survey using the "survey status reports" feature.



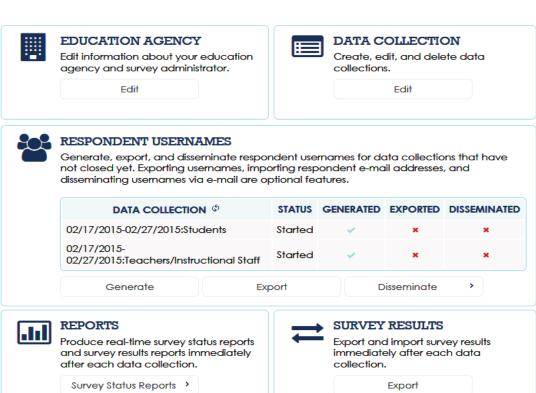


#### SCHOOL CLIMATE SURVEY

INFORMED CONSENT

Survey Results Reports >

LOG OUT



Import



### **User-generated Questions**





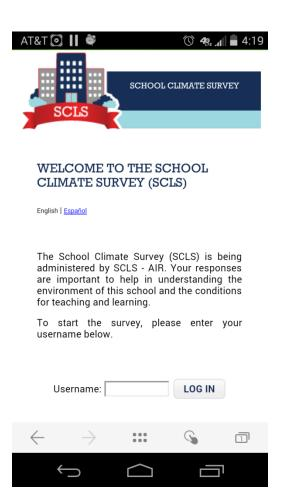
#### NEW SURVEY ITEM

SURVEY ITEM	ANSWER OPTIONS		RESPONDENT GROUP	
			•	
		+		
Adults working at this school	Strongly Agree		Parents •	
treat all students respectfully.	Agree			8
	Disagree			
	Strongly Disagree	+		
Staff at this school give students opportunities to get	Strongly Agree		Non-instructional Staff ▼	8
involved in service projects or activities.	Agree			۵
or activities.	Disagree			
	Strongly Disagree	+		



### **Web-based Survey Administration**







### **EDSCLS** Reporting



- Includes reporting tool for providing
  - item-level frequencies
  - domain-level scores and topic-level sub-scores.
- Reporting tool can compare scores by school, grade level, race, and gender.
- Scores can be compared to national benchmarks.



# **EDSCLS Reporting**ITEM FREQUENCY REPORTING

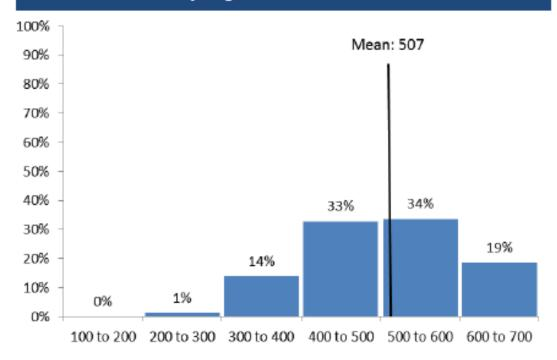


			PERCENT				
SURVEY ITEM		STRONGLY AGREE (4)	AGREE (3)	DISAGREE (2)	STRONGLY DISAGREE (1)	MEAN	
same, r	ents are treated t egardless of whe are rich or poor.	ther their	33.33	25	21.67	20	2.72
100							
90							
80 ——							
70 —							
60							
00							_
50 —							
50 —							
50 ——	33.33						

### **EDSCLS Reporting**DOMAIN SCALE SCORE REPORTING

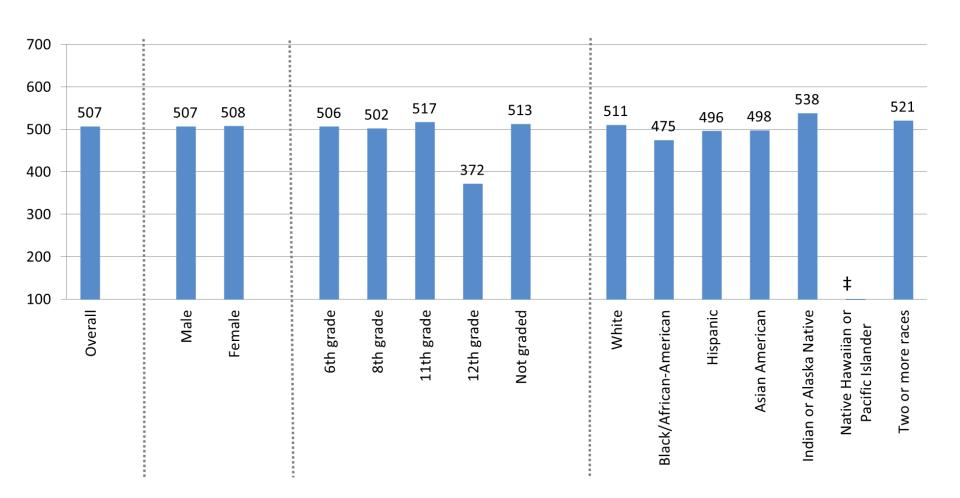


Figure 2. Percentage distribution and mean of discipline scale score distribution: Spring 2015



## **EDSCLS Reporting**SUBGROUP SCALE SCORE REPORTING






# School Climate Improvement Resource Package



# School Climate Improvement Resource Package (SCIRP)



- ED's National Center for Safe Supportive Learning Environments (NCSSLE) is developing a suite of resources to help school district and school leaders analyze and understand local school climate survey data, as well as practical advice and information to support the implementation and sustainability of local school climate improvement efforts.
- The first installment of these resources is the Quick Guide on Making School Climate Improvements.





#### Goals of the SCIRP



- Support states, districts, and schools in improving school climate via 5 sets of overarching activities
- 2 Help interpret the EDSCLS data
- 3 Provide strategies, resources and examples
- Online access to a range of resources that can help a variety of schools and districts

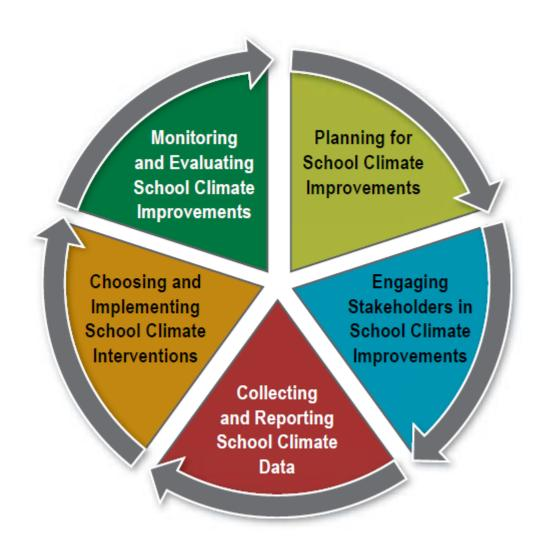
### What Informed the SCIRP?



- Latest research
- Grantees that have used school climate survey data to make improvements
  - Range of approaches they took
  - Lessons learned
  - Successes

### **The School Climate Improvement Process**





### Contents of the SCIRP



- 1 Quick Guide, released March 2016
- 2 Reference Manual
- 3 Action Guides for a Range of Stakeholders
- 4 Data Interpretation Guides
- 5 Online Modules
- 6 Customized List of SCIRP Items Based on an Assessment
- 7 Pointers for Improving School Climate Based on an Assessment



### **Questions?**



