

Making it Work at Tier 3:
Lessons Learned from Implementing
an Intensive Intervention for High
School Students



JoAnne Malloy, Ph.D.
Kathy Francoeur, M.Ed.
Institute on Disability at
UNH
Ali Hearn MSW, Midwest
PBIS Network



© 2013 Institute on Disability, University of New Hampshire

11/14/2019

Learning Objectives

Identify at least 2 implementation drivers that are critical to the successful implementation of Tier 3 supports.

Identify the key features and values behind a research-based, intensive intervention for youth with significant emotional and behavioral disorders.

Identify at least 2 data collection tools and measures that can be used to support effective implementation of a research-based practice.

Turn and Talk

Think about a time you implemented a research-based intervention for youth and families with individualized, intensive needs.

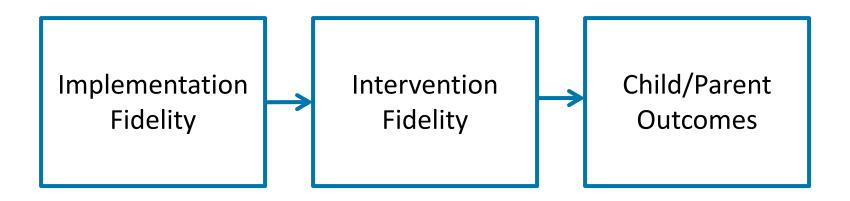


Discuss:

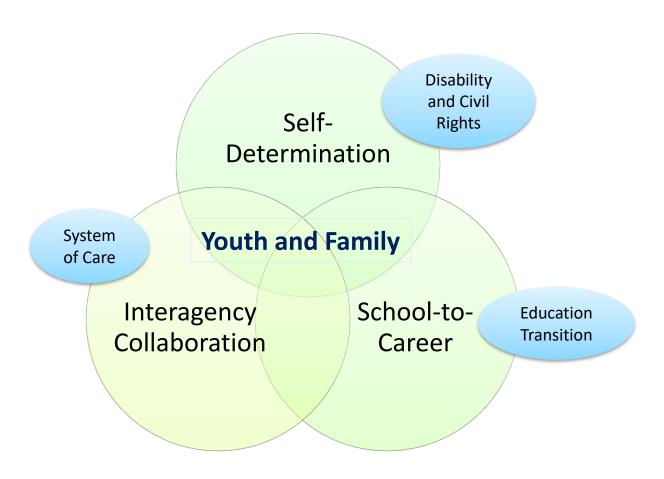
- What were some of the challenges in delivering the intervention?
- What technical assistance was available to support the person delivering the intervention?
- What was needed to improve the implementation of this practice?



Relationship Between Fidelity and Child/Parent Outcomes



RENEW: Model Elements





RENEW LOGIC MODEL

Vision: By targeting youth who are in out-of-home placements or who are not succeeding in school or at home and providing them with the tools, supports, and relationships they need to develop and direct their own transition from high school to adult life, we hope to create more positive outcomes for those youth including high school completion, employment at their full potential, postsecondary

education and training participation, stable independent living, and improved mental health.

Population/Context Strategies Outcomes

Population:

- -Youth ages 15-21 with emotional or behavioral disorders
- -Poor functioning at school, home or in the community

Context:

Youth: Lack of engagement in programs, services; mismatch between needs and perceived programs and services

Families: Lack of support for or involvement with supports and services

Systems: Lack of coordination and collaboration

Assets:

- -Supports from schools and mental health centers to provide intensive services
- -Well- developed training resources

Guiding Principles:

- Self-determination
- Community inclusion
- Strengths-based care
- Unconditional care
- Flexible Funding/resources

Capacity Building

- Training and support for RENEW
 Facilitators and
 Implementation Teams
- Outreach and collaboration with schools and families
- State level policy & program leaders and parents involved in policy analysis and revision

Strategies

- 1.Personal futures planning including choice-making and problem-solving.
- •2. Individualized team development and facilitation
- •3. Personally relevant school-to-career development, support, and progress monitoring

Desired Outcomes

Youth:

- •High school graduation, increased post-secondary education, and increased employment
- •Improved functioning in home and community
- Increased satisfaction with self and relationships
- •Increased social connections

Families:

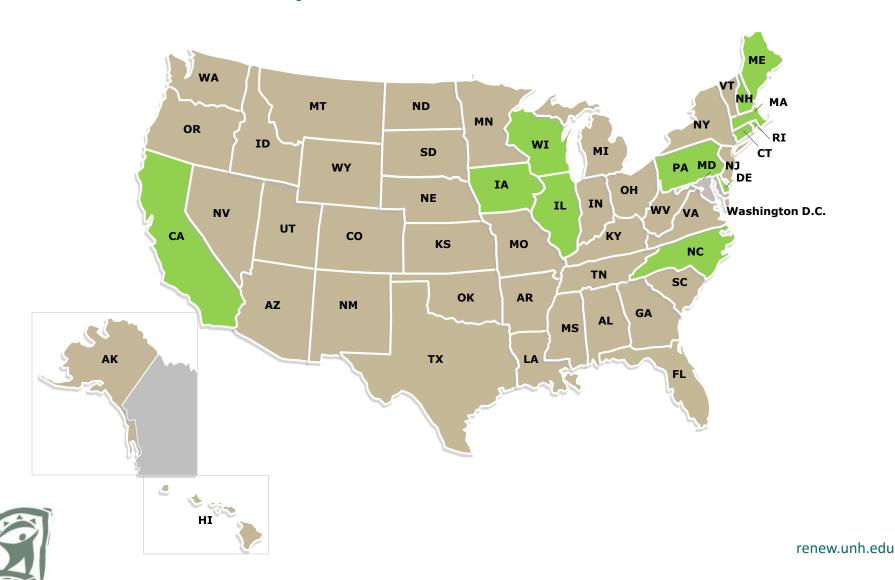
 Increased positive involvement with child long term

Systems:

•Reductions in placements, incarcerations, and better utilization of services



RENEW Implementation in the US





The NIRN

Implementation
Research:
A Synthesis of the
Literature



Fixsen, D. L., Naoom, S. F., Blase, K. A., Friedman, R. M. & Wallace, F. (2005). *Implementation Research: A Synthesis of the Literature.* Tampa, FL: University of South Florida, Louis de la Parte Florida Mental Health Institute, The National Implementation Research Network (FMHI Publication #231).



© Dean Fixsen, Karen Blase, Robert Horner, George Sugai, 2008

The Science of Implementation

Framework 1: Usable Innovations

Framework 2: Implementation Stages

Framework 3: Implementation Drivers

Framework 4: Implementation Teams

Framework 5: Improvement Cycles





What is adopted is not used with <u>fidelity</u> resulting in poor outcomes

Implementation Gap



What is used with fidelity is not <u>sustained</u> for a useful period of time



What is used with fidelity is not used on a scale sufficient to impact social problems





Program/Initiative (Innovation)

Set of evidence-based practices

Selected on: Need,
Fit, Resource
Availability, Evidence,
Readiness for
Replication, Capacity
to Implement



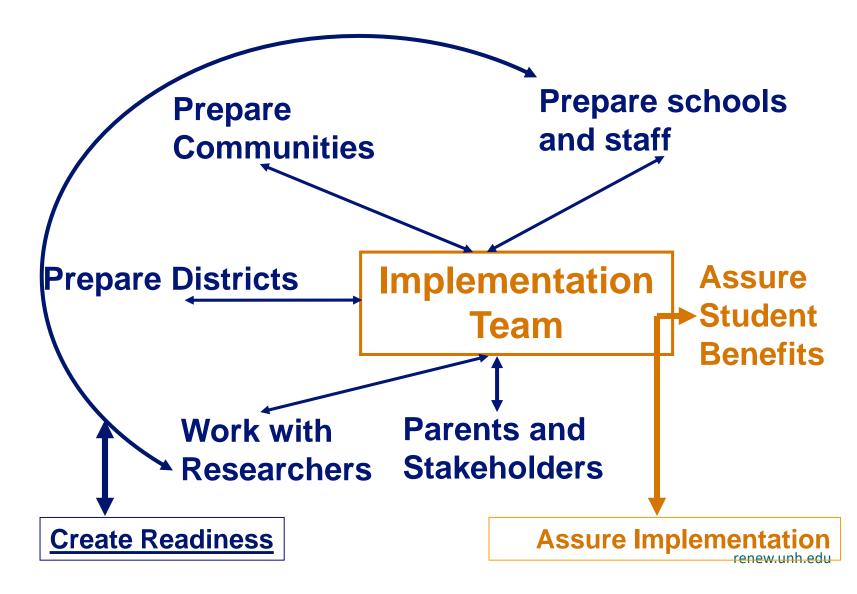
Supporting Infrastructure (Implementation)

Ensuring that the interventions are implemented correctly with the "right people", at the "right time", in the "right amounts" (Implementation Fidelity)

.... This infrastructure begins with your team

Two
components,
when combined,
result in
successful and
sustainable

Implementation Team





"Discovering what works does not solve the problem of program effectiveness.

Once models and best practices are identified, practitioners are faced with the challenge of implementing programs properly.

A poorly implemented program can lead to failure as easily as a poorly designed one."

- Mihalic, Irwin, Fagan, Ballard & Elliott, 2004



Institute on Disability: RENEW Implementation Model

Exploration & Adoption

Create Administrative
Buy In-

1. RENEW Implementation Team

- 2. School/site selection process
- 3. RENEW Facilitator Selection Process
 - 4. Data system development
- 5. Site application & Approval

Installation

- 1. Train
 Implementation
 Team and
 Facilitators
- 2. Team creates system to select youth
- 3. RENEW Facilitators are trained- 3 days
- 4. Install data collection systems

Implementation

Sustainability:

- 1. School has a system in place to help students access RENEW
- 2. Site systems and procedures established
- 3. Build collaboration with community resources to meet need



Work with

school,

agency,

state or



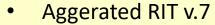
RENEW IMPLEMENTATION STRUCTURE

FEEDBACK LOOPS

Provide feedback and data on implementation efforts

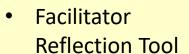


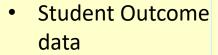
- Facilitator
 Reflection
- Student Outcome data
- Implementation Process Data
- Youth/Team Plan



- Student Outcome data
- Implementation Process Data
- RIC

- Aggregated
 Student Outcome
 data &
 Implementation
 Process Data
- Aggregate RIC
- RCIT
- Training Surveys
- New tools developed by IOD, UNH





- Implementation Process Data
- Youth/Team Plan



Provide supports for effective practices implemented with fidelity







Ensures fidelity



Ensures implementation



Develops clinical and practice judgment



Provides feedback to selection and training processes



Grounded in "Best Practices"



Training and Coaching

	OUTCOMES % of Participants who Demonstrate Knowledge, Demonstrate New Skills in a Training Setting, and Use new Skills in the Classroom		
TRAINING COMPONENTS	Knowledge	Skill Demonstration	Use in the Classroom
Theory and Discussion	10%	5%	0%
+Demonstration in Training	30%	20%	0%
+ Practice & Feedback in Training	60%	60%	5%
+ Coaching in Classroom	95%	95%	(95%)



Joyce and Showers, 2002 renew.unh.edu

Tools Used By RENEW Coaches to Reach Fidelity



RENEW Implementation Checklist (RIC)



RENEW Integrity Tool (RIT)



RENEW Facilitator Reflection Tool



RENEW Implementation Team Checklist (RIC)

RENEW Implementation Checklist (RIC)

Action Plan for Building RENEW System Support

Use the scores on the RIC to build an action plan. Identify areas that are a "1" or a "0" on the list as items that should be addressed in the table. Next, review all steps that require action and highlight activities that are judged by the team as priorities. Some activities may not be initiated until the subsequent school year; in this case, simply note the year in which the activity will be targeted. Finally, assign responsibility for keeping work on this activity progressing to one or more individuals in the school.

Components	Action Steps	Who	When
A. Foundations-	a.		
RENEW has been carefully selected			
There is a representative team	b.		
There is a point person	c.		
There are selection processes for youth			
and Facilitators	d.		
Facilitators are trained			
and matched to youth	e.		

We use this tool to assess the systems features of RENEW Implementation:

Assess the elements that need to be in place prior to implementing an intervention (Installation)?

Identify the training and coaching support is needed for successful implementation.

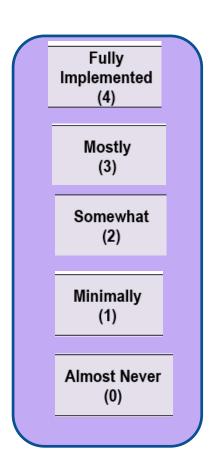
Assess progress (or slippage) of systems support.



RENEW Integrity Tool (RIT)

- 3 sections (38 Items | 152 Points)
 - Phase 1: Engagement and Mapping
 - Phase 2: Initial Plan Development
 - Phase 3: Plan Implementation &
 - Refinement

- 1					
	6	Every youth who enrolled and his or her parents signed school/agency consent documents required to participate in RENEW.			
The Roles and Responsibilities agreement was discussed with each y who enrolled in RENEW & signed.					
	8	The facilitator's schedule allowed for youth to choose the mapping meeting times, frequencies and locations.			



Practice Reflection Checklists

- Specify the practice by creating indicators for each project component
- Help facilitators understand key characteristics of the practices
- Serve as the standards against which learners examine and improve their practices

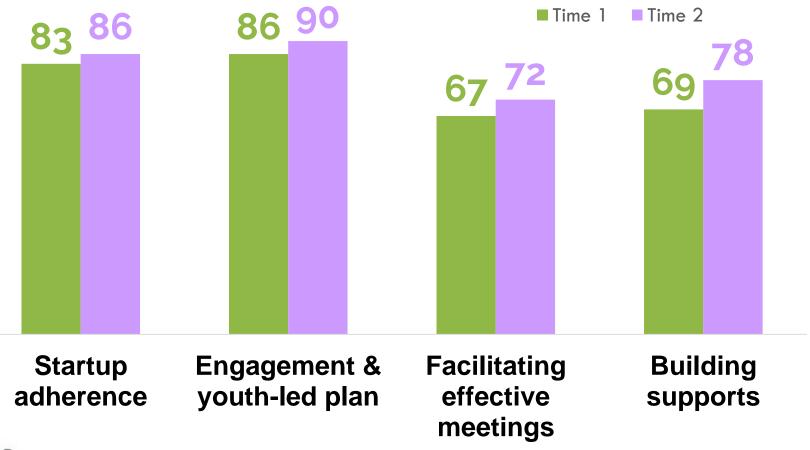
RENEW	Facilitator Reflection	Tool
(Administration	Description and Adula Laureine Company (DATE III

Obs	erver/Coach	: Date(s):			
in p	erson with a	tool is designed to be used by a RENEW Facilitator to RENEW Coach at various intervals during the Mappir hould complete this reflection tool directly after work	ng stage a	nd when forming a RENEW Team.	
Rati	ng Scale				
Tov	3 = Practice was not used, opportunity missed 4 = NA, no opportunity to observe To what extent was each of the following practices used? Rating Example/Comment/Reflection				
	Interpersonal Skills	Listens to youth's interest, concerns & requests.			
S		Responsive to youth's concerns and asks for clarification.			
SACTICE		Demonstrates warm and caring attitude and behavior toward youth.			
RELATIONAL PRACTICES	Asset-Based Attitudes	Explicitly focuses on and acknowledges youth strengths.			
RELATI		 Treats youth with dignity and respect in terms of personal, family, or cultural differences and preferences. 			
		 Acknowledges the youth's ability to achieve desired outcomes. 			
	ice	Explicitly discusses with youth choices for meeting needs and the implications of different options.			
CTICES	Youth Choice And Action	Actively involves youth in carrying out any identified course of action.			
PARTCIPATORY PRACTICES		Provides youth participatory opportunities to learn and develop new skills.			
IPATO	acilitator onsiveness	10. Supports and respects youth's decisions.			
PARTC		Demonstrates flexibility and responsiveness to the youth's situation.			
		Reflects and evaluates with youth about achievements and accomplishments.			

©2015 RENEW Tools Institute on Disability, University of New Hampshire



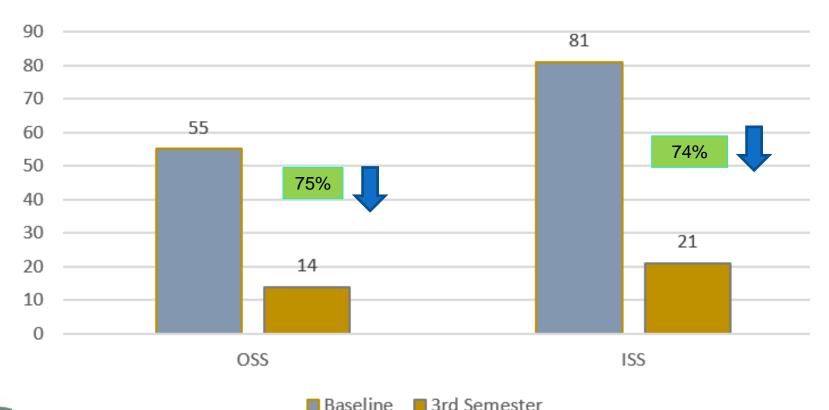
Example of RENEW Implementation Data (RIT)





Example of Student Outcome Data OSS & ISS 2012-2017

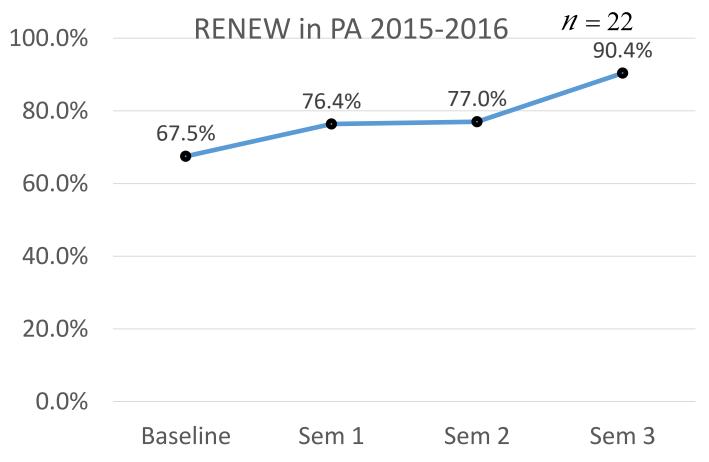
RENEW in PA 2013-2017 44 Students





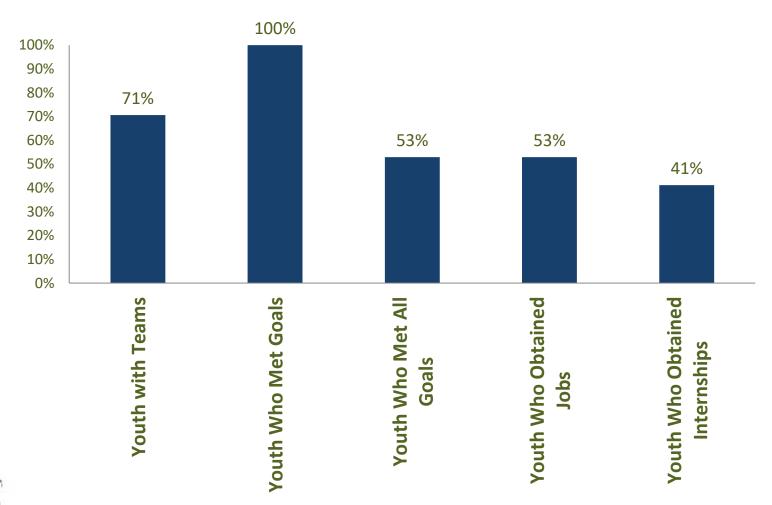
Example of Student Outcome Data

Courses Passed



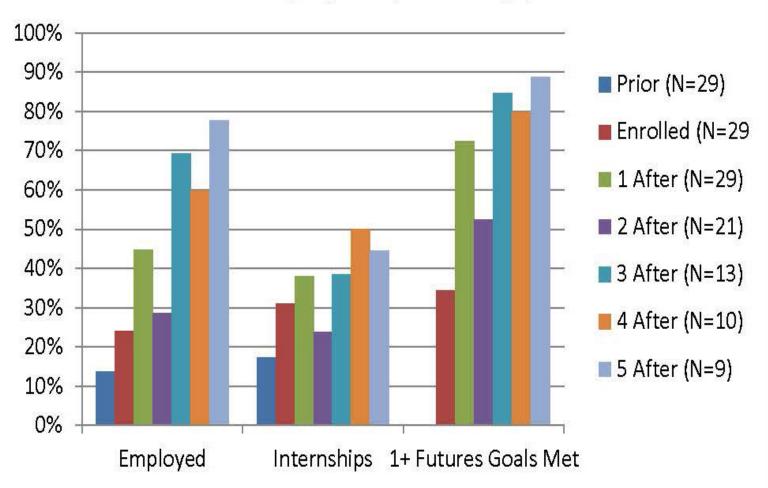


High School Example: RENEW Benchmarks (n= 17)



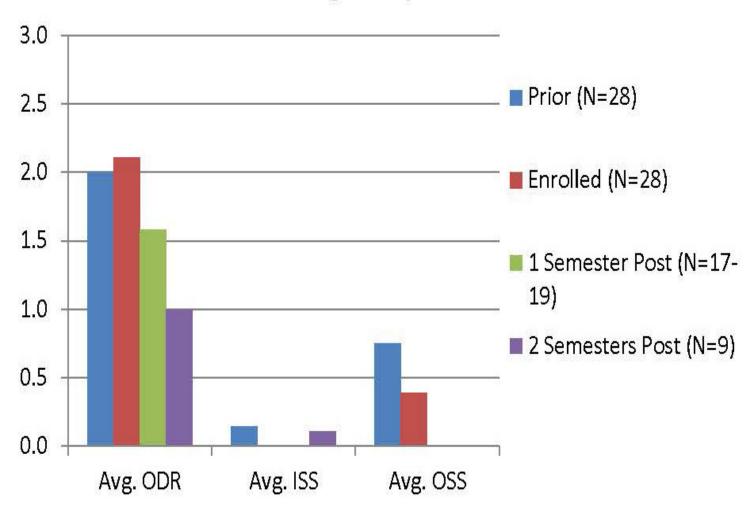


Renew Youth Employment, Internships, and Goals

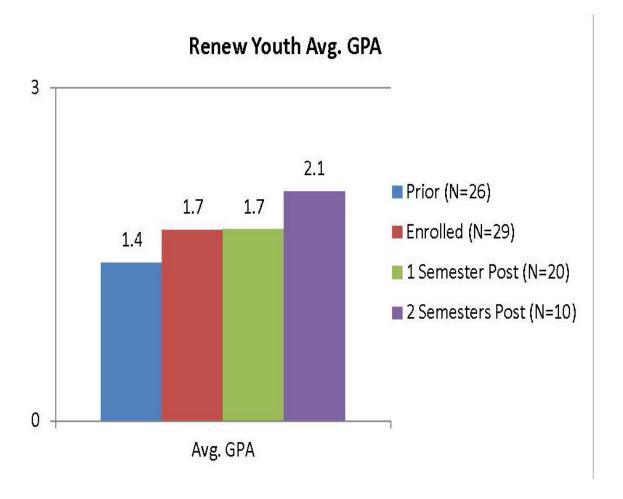




Renew Youth Avg. Discipline Outcomes







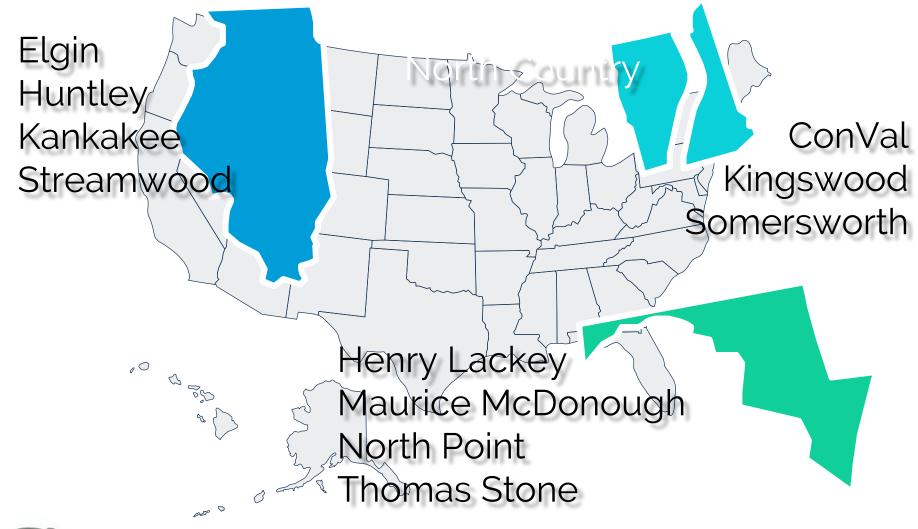
11/14/2019



Case Examples

- What worked and what didn't work in setting up and ensuring strong RENEW implementation teams?
- What worked and didn't work in terms of accepting coaching?
- What were the factors that distinguished staff who implemented RENEW effectively from those who did not?

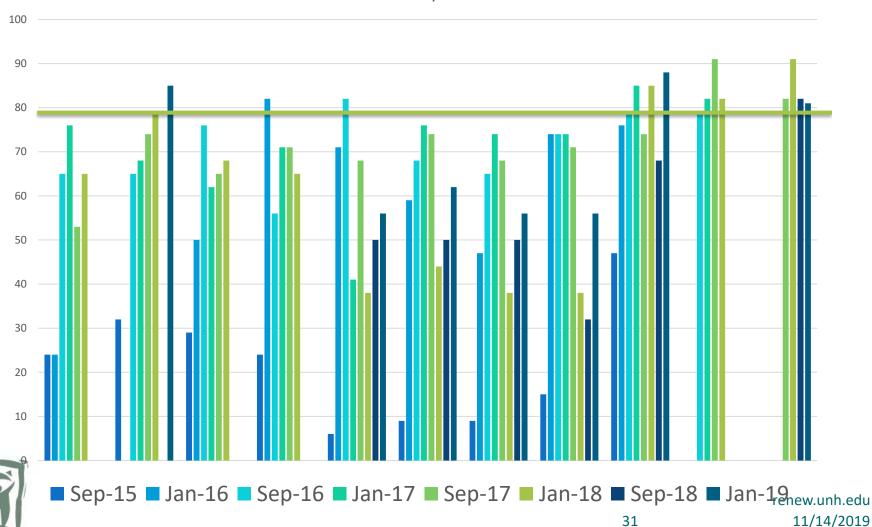






Implementation Varied by School

RIC Scores by School



Randomized Controlled Trial Funded by the Institute of Educational Sciences

Title: Efficacy of RENEW for High School Students with Emotional and Behavioral Challenges

July 2015- June 2020

243 High school age youth enrolled between September 2015 and June 2018

1. Implementation Outcome Measures

- Acceptability of Intervention Measure (AIM)
 - RENEW meets my approval.
 - RENEW is appealing to me.
 - I like RENEW.
 - I welcome RENEW.
- Intervention Appropriateness Measure (IAM)
 - RENEW seems fitting for our students.
 - RENEW seems suitable for our students.
 - RENEW seems applicable to the student needs.
 - RENEW seems like a good

match for the student needs.

- Feasibility of Intervention Measure (FIM)
 - RENEW seems implementable.
 - RENEW seems possible.
 - RENEW seems doable.
 - RENEW seems easy to use.

SCALE

1 = Completely disagree, 2 = Disagree, 3 = Neither agree nor disagree, 4 = Agree, 5 = Completely agree



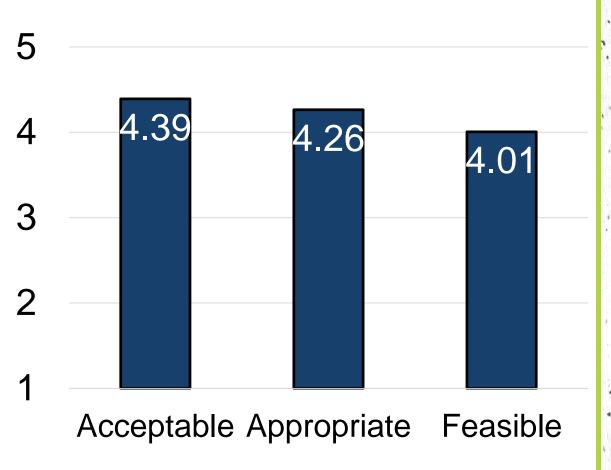
1. IES: Implementation Outcome Measures

Take home:

On average, 92 facilitators, Coordinators, and Principals agreed RENEW was acceptable, appropriate, and feasible.

School differences?

Simple one-way ANOVAs showed significant mean differences between schools for appropriateness (range 3.7 to 4.8) and feasibility (range 3.4 to 4.6)



2. Expectations for students and RENEW

(Malloy, 2018)

- I believe that students in RENEW will successfully graduate from high school.
- I believe that RENEW has made a positive impact on students in RENEW.
- I believe students in RENEW will find it difficult to support themselves as adults. (reversed)
- I feel that there is little I can do to help students in RENEW. (reversed)
- I want to help students in RENEW.
- I feel I do not benefit from helping my students
- in RENEW. (reversed)

SCALE

1 = Completely disagree,
2 = Disagree,
3 = Neither agree nor disagree, 4
= Agree,
5 = Completely agree

IES: Expectations for Students and RENEW

Take home:

On average, 92 facilitators, Coordinators, and Principals agree with these items. Items about their support and impact of RENEW show higher agreement than future expectations for students.

School differences?

Wait to examine until we decide if appropriate to combine as mean score.

ITEM	M	SD
I want to help students in RENEW.	4.71	0.50
I believe that RENEW has made a positive impact on students in RENEW.	4.30	0.82
I feel I do not benefit from helping my students in RENEW. (reversed)	4.14	1.04
I feel that there is little I can do to help students in RENEW. (reversed)	4.12	0.95
I believe that students in RENEW will successfully graduate from high school.	3.82	0.74
I believe students in RENEW will find it difficult to support themselves as adults. (reversed)	3.30	1.01
MEAN	4.07	0.59

3. Facilitator Choice (Malloy, 2018)

- I had full choice over whether or not to be a RENEW facilitator.
- On average, facilitators agreed
- with a mean of 4.17 (SD = 1.2).
- Individual responses ranged from
- 1 to 5, and school means ranged
- from 3 to 4.9.

1 = Completely disagree, 2 = Disagree, 3 = Neither agree nor disagree, 4 = Agree,

SCALE

5 = Completely agree

4. Role Conflict and Role Ambiguity Questionnaire (Rizzo et al., 1970)

- Role Ambiguity (6 items)
- I know exactly what is expected of me.
- I feel certain about how much authority I have.
- Clear, planned goals exist for my job.
- I know that I have divided my time properly.
- I know what my responsibilities are.
- Explanation is clear of what has to be done.
- Role Conflict (8 items)
- I have to do things that should be done differently.
- I have to work on unnecessary things.
- I receive an assignment without the proper

- manpower to complete it.
- I receive an assignment without adequate resources and materials to execute it.
- I work with two or more groups who operate quite differently.
- I have to buck a rule or policy in order to carry out an assignment.
- I receive incompatible requests from two or more people.
- I do things that are apt to be accepted by one person and not accepted by others.

SCALE

1 = Absolutely false, 2 = Mostly false, 3 = Somewhat false, 4 = Neutral, 5 = Somewhat true, 6 = Mostly true, 7 = Absolutely true

Role Conflict and Ambiguity

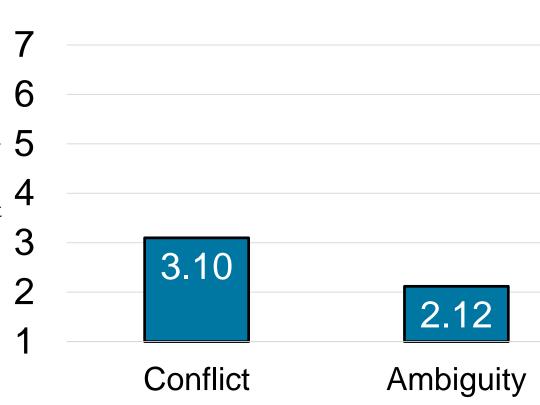
Note: Scoring is confusing, because higher scores are "bad" (i.e., more conflict and more ambiguity AND ambiguity items are reversed.

Take home:

On average, facilitators report it is mostly false their roles are ambiguous and somewhat false they experience role conflict.

School differences?

Significant mean differences between schools for conflict but not ambiguity.



5. Implementation Leadership Scale

(Aarons et al., 2014)

Scale 1: Proactive

- Developed a plan to facilitate RENEW implementation
- Removed obstacles to implementation of RENEW
- Established clear department standards for implementation

Scale 2: Knowledgeable

- Is knowledgeable about RENEW
- Is able to answer staff questions about RENEW
- Knows what he or she is talking about when it comes to RENEW

Scale 3: Supportive

- Recognizes and appreciates employee efforts
- Supports employee efforts to learn more about RFNFW
- Supports employee efforts to use RENEW

Scale 4: Perseverant

- Perseveres through the ups and downs of implementing RENEW
- Carries on through the challenges of implementing RENEW
- Reacts to critical issues regarding implementation of RENEW

SCALE

0 = Not at all, 1 = Slight extent,
2 = Moderate extent, 3 = Great extent,
4 = Very great extent

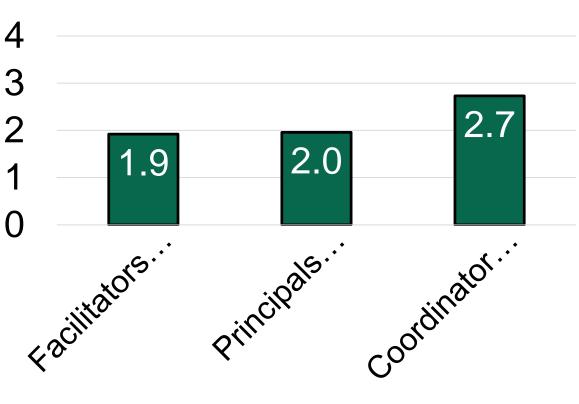
IES: Perspectives on Principals' Leadership Implementation

Take home:

Principals were perceived as providing a *moderate level* of leadership for RENEW implementation (consistent with a recent study using this measure).

School coordinators rated principals higher than facilitators or principals themselves.

Principals received higher ratings for *Supportive Leadership* than other scales. And principals viewed themselves as more *Supportive* but less *Proactive* than facilitators viewed them.



IES: Perspectives on Principals' Leadership Implementation

Take home:

The table below shows mean ratings about principals for each of the Implementation Leadership scales by facilitators, principals, and coordinators.

Who	Proactive	Knowledge able	Supportive	Perseverant	Total
Facilitators	1.8	1.8	2.2	1.9	1.9
Principals	1.2	1.8	2.6	2.3	2.0
Coordinators	2.6	2.4	3.1	2.8	2.7

SCALE

0 = Not at all, 1 = Slight extent, 2 = Moderate extent, 3 = Great extent, 4 = Very great extent

What do these outcomes mean?

Implementation challenges



Jesse C Suter







Eric J Bruns & Michael Pullmann Larissa Gaias

Research & Training Cent **Sheppard Pratt** HEALTH SYSTEM

Sarah O'Rourke, Becky Piermattei, Patti Hershfeldt, Susan Barrett, **Amber Shriver**

Mason Haber & Tom Laporte



JoAnne Malloy, Kathy Francoeur, Jonathan Drake, Heidi Cloutier, **Daniel Peyton**

> Ami Flammini, Ali Hearn, Jessica Swain-Bradway, Eryn VanAcker, Julie Busken








The research reported here was supported by the Institute of Education Sciences, U.S. Department of Education, through Grant R305A150438 to the University of Vermont. The opinions expressed are those of the authors and do not represent views of the Institute or the U.S. Department of Education.



UNH Center for RENEW Implementation

JoAnne M. Malloy, Ph.D.
Research Associate Professor
joanne.malloy@unh.edu
Kathy Francoeur, M.Ed.
MTSS-B & RENEW Trainer
kathryn.francoeur@unh.edu
Heidi Cloutier, M.S.W.
MTSS-B & RENEW Trainer
heidi.cloutier@unh.edu

https://iod.unh.edu/projects/rhabilitation-empowerment-natural-supports-education-anwork-renew



Thanks!

- Like us on Facebook: <u>https://www.facebook.com/IOD.RENEW</u>
- Follow us on Twitter: https://twitter.com/RENEW_IOD
- Websites: www.renew.unh.edu
- For further questions please contact us at iod.renew@unh.edu



UNH Center for RENEW Implementation

JoAnne M. Malloy, Ph.D.
Research Associate Professor

joanne.malloy@unh.edu

Kathy Francoeur, M.Ed.

MTSS-B & RENEW Trainer

kathryn.francoeur@unh.edu


Heidi Cloutier, M.S.W.

MTSS-B & RENEW Trainer

heidi.cloutier@unh.edu

rk-renew

https://iod.unh.edu/projects/rhabilitation-empowerment-natural-supports-education-an



For more information...

Kathy Francoeur, M.Ed.

MTSS-B & RENEW Trainer

Institute on Disability

University of New Hampshire

10 West Edge Drive

Durham, NH 03824

(603)862-0318

Kathryn.francoeur@unh.edu

JoAnne M. Malloy, Ph.D.

Institute on Disability

56 Old Suncook Rd.

Concord, NH 03301

(603)228 - 2084

Joanne.malloy@unh.edu

Ali Hearn

Research Associate Professor Technical Assistance Director

Midwest PBIS Network

University of New Hampshire ali.hearn@midwestpbis.org

847-309-5336

